

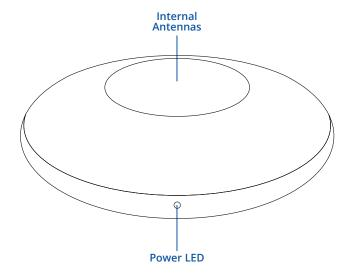
# TAP200



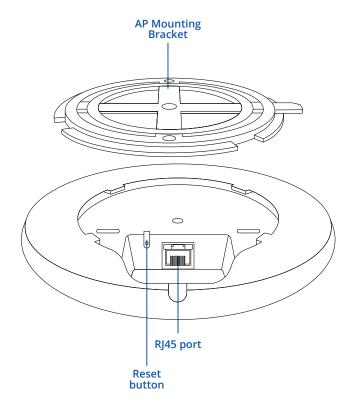


# **HARDWARE**

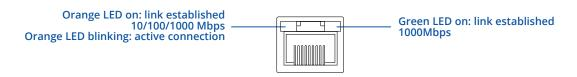
**TOP VIEW** 



# **BOTTOM VIEW**



## **RJ45 LED MEANING**





# **FEATURES**

ETHERNET		
ETHERNET	1x RJ45 10/100/1000 Mbps, compliance with IEEE 802.3, IEEE 802.3u, 802.3az standards, supports auto MDI/MDIX crossover	
WIRELESS		
Wireless mode	802.11b/g/n/ac Wave 2 (Wi-Fi 5) with data transmission rates up to 867 Mbps (Dual Band, MU-MIMO)	
Wi-Fi security	WPA2-EAP/WPA3-EAP Mixed Mode, WPA3-EAP, WPA2-PSK/WPA3-SAE Mixed Mode, WPA3-SAE, OWE, WPA-PSK/WPA2-PSK Mixed Mode, WPA2-PSK, WPA2-EAP; AES-CCMP, TKIP, Auto Cipher modes, isolate clients	
ESSID	ESSID stealth mode (Hide SSID)	
Wi-Fi users	Up to 100 simultaneous connections	
Wireless Connectivity Features	Fast roaming (802.11r)	
Wireless MAC filter	Whitelist, blacklist	
NETWORK		
Network protocols	TCP, UDP, IPv4, IPv6, ICMP, HTTP, HTTPS, SSL/TLS, ARP, SSH, DHCP client, SMNP	
SECURITY		
Authentication	SSH key based, HTTPS, CLI, IP & Login attempts block	
VLAN	Tag-based VLAN separation	
MONITORING & MANAGEMI	ENT	
WEB UI	HTTP/HTTPS, status, configuration, FW update, CLI, troubleshoot, event log, system log, kernel log	
FOTA	Firmware update from server, automatic notification	
SSH	SSH (v1, v2)	
JSON-RPC	Management API over HTTP/HTTPS	
RMS	Teltonika Remote Management System (RMS)	
SYSTEM CHARACTERISTICS		
CPU	MediaTek, Dual-Core, 880 MHz, MIPS 1004Kc	
RAM	256 MB, DDR3	
FLASH storage	16MB, SPI NOR Flash	
FIRMWARE/CONFIGURATION	N	
WEB UI	Update FW from file, check FW on server, configuration profiles, configuration backup	
FOTA	Update FW	
RMS	Update FW/configuration for multiple devices at once	
Keep settings	Update FW without losing current configuration	
FIRMWARE CUSTOMIZATION	ı	
Operating system	RutOS (OpenWrt based Linux OS)	
Supported languages	Busybox shell, Lua, C, C++	
Development tools	SDK package with build environment provided	
POWER		
Connector	RJ45 Socket	
Input voltage range	44.0 – 57.0 V	
PoE standards	802.3af PoE Class 1	
Power consumption	Idle: < 4 W / Max: < 5.5 W	



# PHYSICAL INTERFACES

Ethernet	1 x RJ45 10/100/1000 Mbps	
Status LEDs	1 x Power LED (can be turned off from web-UI)	
Antennas	2 x Internal for 2.4 GHz Wi-Fi, 2 x Internal for 5 GHz Wi-Fi	
Reset	Reboot/User default reset/Factory reset button	

## PHYSICAL SPECIFICATION

Casing material UV stabilized plastic		
Dimensions (W x H x D)	Ø 158 mm x 30 mm	
Weight 190 g		
Mounting options	AP Mounting Bracket (for ceiling mount)	

#### **OPERATING ENVIRONMENT**

Operating temperature	-40 °C to 75 °C	
Operating humidity 10% to 90% non-condensing for all our devices.		
Ingress Protection Rating	IP30	

#### **REGULATORY & TYPE APPROVALS**

	Regulatory	CE, UKCA, FCC, IC, RCM, CB, EAC, UCRF, WEEE	
--	------------	---	--

#### **EMI IMMUNITY**

Surge protection CS	EN 61000-4-5:2014+A1:2017 EN 61000-4-6:2014	
RS EFT	EN IEC 61000-4-3:2020 EN 61000-4-4:2012	
ESD	EN 61000-4-2:2009	
Standards	EN 55032:2015+A11:2020 EN 55035:2017+A11:2020 EN 61000-3-3:2013+A1:2019+A2:2021 EN IEC 61000-3-2:2019+A1:2021 EN 301 489-1 V2.2.3 EN 301 489-17 V3.2.4	

#### RF

Standards	EN 300 328 V2.2.2; EN 300 893 V2.1.1; EN 300 440 V2.2.1

# **SAFETY**

Standards	IEC 62368-1:2018 EN IEC 62368-1:2020+A11:2020 EN IEC 62311:2020		
-----------	---	--	--



# WHAT'S IN THE BOX?

# STANDARD PACKAGE CONTAINS

- TAP200 Access point
- QSG (Quick Start Guide)
- Wi-Fi Information sticker
- Packaging box





# **STANDARD ORDER CODES**

PRODUCT CODE	HS CODE	HTS CODE	PACKAGE CONTAINS
TAP200 00000	851762	8517.62.00	Standard package
TAP200 00300	851762	8517.62.00	Standard package with Euro 15 W PoE Injector

For more information on all available packaging options – please contact us directly.



# **TAP200 SPATIAL MEASUREMENTS & WEIGHT**

#### **MAIN MEASUREMENTS**

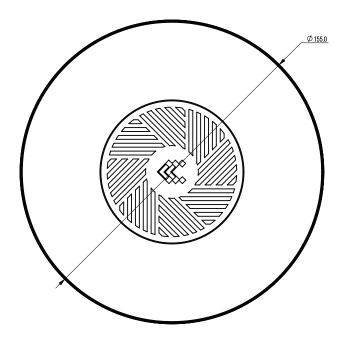
Dimensions for TAP200:

Device housing\*: Ø 158 mm x 30 mm

Box: 355 mm x 175 mm x 60 mm

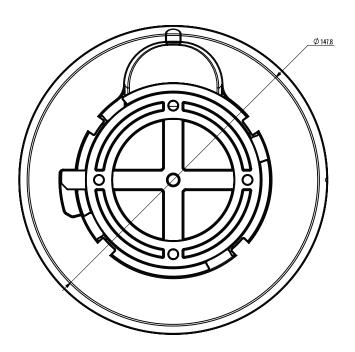
#### **TOP VIEW**

The figure below depicts the measurements of TAP200 and its components as seen from the top:



## **BOTTOM VIEW**

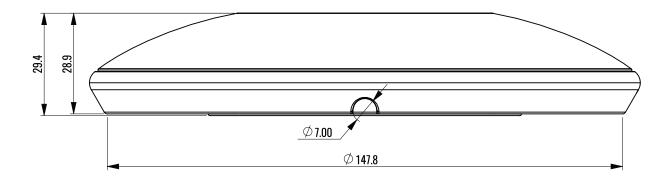
The figure below depicts the measurements of TAP200 and its components as seen from the bottom side:





## **SIDE VIEW**

The figure below depicts the measurements of TAP200 and its components as seen from the front panel side:  $\frac{1}{2} \left( \frac{1}{2} \right) = \frac{1}{2} \left( \frac{1}{2} \right) \left$ 



# MOUNTING SPACE REQUIREMENTS

The figure below depicts an approximation of the device's dimensions when cables and antennas are attached:

